General information about compar	ny
Scrip code	000000
NSE Symbol	FELIX
MSEI Symbol	NOTLISTED
ISIN	INE901X01013
Name of the company	FELIX INDUSTRIES LIMITED
Whether company is SME	Yes
Class of Security	Equity Shares
Type of report	Half yearly
Quarter Ended / Half year ended/Date of Report (For Prelisting / Allotment)	30-09-2024
Date of allotment / extinguishment (in case Capital Restructuring selected) / Listing Date	
Shareholding pattern filed under	Regulation 31 (1) (b)
Whether the listed entity is Public Sector Undertaking (PSU)?	No

	Dec	claration			
Sr. No.	Particular	Yes/ No	Promoter and Promoter Group	Public shareholder	Non Promoter- Non Public
1	Whether the Listed Entity has issued any partly paid up shares?	No	No	No	No
2	Whether the Listed Entity has issued any Convertible Securities ?	No	No	No	No
3	Whether the Listed Entity has issued any Warrants ?	Yes	Yes	Yes	No
4	Whether the Listed Entity has any shares against which depository receipts are issued?	No	No	No	No
5	Whether the Listed Entity has any shares in locked-in?	Yes	Yes	Yes	No
6	Whether any shares held by promoters are pledge or otherwise encumbered?	No	No		
7	Whether company has equity shares with differential voting rights?	No	No	No	No
8	Whether the listed entity has any significant beneficial owner?	Yes			

Table VI - Sta	tement showing foreign ownership limits	
Particular	Approved limits (%)	Limits utilized (%)
As on shareholding date	100	3.48
As on the end of previous 1st quarter	100	0
As on the end of previous 2nd quarter	100	0
As on the end of previous 3rd quarter	100	0
As on the end of previous 4th quarter	100	0.59

			Table 1	[- Summa	ry Statement	holding of sp	ecified securities				
	Category of	Nos. Of	No. of fully	No. Of Partly	No. Of shares	Total nos. shares held	Shareholding as a % of total no. of shares	Number of class of sec		Rights held (IX)	in each
Category (I)	shareholder	shareholders	paid up equity shares held (IV)	paid-up equity	underlying Depository Receipts (VI)	(VII) =	(calculated as per	No of Voti	ng (XIV) Rights	Total as a % of (A+B+C)
(1)	(II)	(III)		shares held (V)		(IV)+(V)+ (VI)	SCRR, 1957) (VIII) As a % of (A+B+C2)	Class eg: X	Class eg:y	Total	
(A)	Promoter & Promoter Group	10	6881000			6881000	50.85	6881000		6881000	50.85
(B)	Public	2862	6651070			6651070	49.15	6651070		6651070	49.15
(C)	Non Promoter- Non Public										
(C1)	Shares underlying DRs										
(C2)	Shares held by Employee Trusts										
	Total	2872	13532070			13532070	100	13532070		13532070	100

			Table	e I - Summa	ry Statement I	holding o	f specif	ied s	ecuritie	S			
Category	Category of No. Of Shares Underlyin		No. of Shares Underlying	No. Of Shares Underlying Outstanding	Shareholding , as a % assuming full conversion of convertible securities (as	Number of Locked in (XII)		Shar pled othe	ged or rwise ımbered	Number of equity shares	Sub-cates	gorization	of shares
(I)	shareholder (II)	Outstanding convertible securities (X)	Outstanding Warrants (Xi)	convertible securities and No. Of Warrants (Xi) (a)	a percentage of diluted share capital) (XI)= (VII)+(X) As a % of (A+B+C2)	No. (a)	As a % of total Shares held (b)	No. (a)	As a % of total Shares held (b)	held in dematerialized form (XIV)	Sub- category (i)	Sub- category (ii)	Sub- category (iii)
(A)	Promoter & Promoter Group		1804000	1804000	47.87	3156000	45.87			6881000			
(B)	Public		2806930	2806930	52.13	1033070	15.53			6651070	0	0	0
(C)	Non Promoter- Non Public												
(C1)	Shares underlying DRs												
(C2)	Shares held by Employee Trusts												
	Total		4610930	4610930	100	4189070	30.96			13532070	0	0	0

	Table	II - Stateme	nt showing	sharehol	ding pattern	of the Pron	noter and Promote	r Group				
			No. of fully	No. Of Partly	No. Of shares	Total nos.	Shareholding as a % of total no. of shares	5			in each	
Sr.	Category & Name of the	Nos. Of shareholders	paid up equity	paid-up equity	underlying Depository	shares held (VII) =	(calculated as per SCRR, 1957) (VIII)	No of Voti	ng (XIV	7) Rights	Total as a % of	
	Shareholders (I)	(III)	shares held (IV)	shares held (V)	Receipts (VI)	(IV)+(V)+ (VI)	As a % of (A+B+C2)	Class eg: X	Class eg:y	Total	Total Voting rights	
A	Table II - Statemer	nt showing share	cholding patter	n of the Pro	omoter and Prom	oter Group						
(1)	Indian											
(a)	Individuals/ Hindu undivided Family	3	3638000			3638000	26.88	3638000		3638000	26.88	
(d)	Any Other (specify)	7	3243000			3243000	23.97	3243000		3243000	23.97	
Sub-Total (A)(1)		10	6881000			6881000	50.85	6881000		6881000	50.85	
(2)	Foreign											
Total Shareholding of Promoter and Promoter Group (A)=(A)(1)+(A) (2)		10	6881000			6881000	50.85	6881000		6881000	50.85	
В	Table III - Stateme	nt showing shar	eholding patte	rn of the Pu	blic shareholder		-		•		-	
(1)	Institutions (Dome	estic)										
(2)	Institutions (Foreig	gn)										
(d)	Foreign Portfolio Investors Category I	2	193500			193500	1.43	193500		193500	1.43	
Sub-Total (B)(2)		2	193500			193500	1.43	193500		193500	1.43	
(3)	Central Governme	nt / State Gover	nment(s)						•		-	
(4)	Non-institutions											
(g)	Resident Individuals holding nominal share capital up to Rs. 2 lakhs	2575	3422570			3422570	25.29	3422570		3422570	25.29	
(h)	Resident Individuals holding nominal share capital in excess of Rs. 2 lakhs	27	1245000			1245000	9.2	1245000		1245000	9.2	
(i)	Non Resident Indians (NRIs)	98	345000			345000	2.55	345000		345000	2.55	
(1)	Bodies Corporate	43	911500			911500	6.74	911500		911500	6.74	


(m)	Any Other (specify)	117	533500			533500	3.94	533500	533500	3.94
Sub-Total (B)(4)		2860	6457570			6457570	47.72	6457570	6457570	47.72
Total Public Shareholding (B)=(B)(1)+(B) (2)+(B)(3)+(B) (4)		2862	6651070			6651070	49.15	6651070	6651070	49.15
С	Table IV - Stateme	ent showing shar	eholding patter	n of the No	on Promoter- Nor	n Public shareh	older			
Total (A+B+C2)		2872	13532070			13532070	100	13532070	13532070	100
Total (A+B+C)		2872	13532070			13532070	100	13532070	13532070	100

Sr.	No. Of Shares Underlying Outstanding	No. of Shares Underlying Outstanding	No. Of Shares Underlying Outstanding convertible securities and	Shareholding, as a % assuming full conversion of convertible securities (as a percentage of	Number o Locked ir (XII)		Shar pledg other	ged or rwise mbered	Number of equity shares held in	Sub-categorization of		
	convertible securities (X)	Warrants (Xi)	No. Of Warrants (Xi) (a)	diluted share capital) (XI)= (VII)+(X) As a % of (A+B+C2)	No. (a)	As a % of total Shares held (b)	No. (a)	As a % of total Shares held (b)	dematerialized form (XIV)	Sub- category (i)	category category	
А	Table II - State	ement showing	shareholding pa	ttern of the Promot	er and Prop	noter Gro	oup					
(1)	Indian											
(a)		0	0	20.05	0	0			3638000			
(d)		1804000	1804000	27.82	3156000	97.32			3243000			
Sub-Total (A) (1)		1804000	1804000	47.87	3156000	45.87			6881000			
(2)	Foreign				•							
Total Shareholding of Promoter and Promoter Group (A)=(A) (1)+(A)(2)		1804000	1804000	47.87	3156000	45.87			6881000			
В	Table III - Stat	ement showing	g shareholding pa	attern of the Public	sharehold	er						
(1)	Institutions (D	omestic)										
(2)	Institutions (Fe	oreign)										
(d)		600000	600000	4.37	180000	93.02			193500	0	0	0
Sub-Total (B) (2)		600000	600000	4.37	180000	93.02			193500	0	0	0
(3)	Central Gover	nment / State C	Government(s)									
(4)	Non-institution	ns	1	1			n	1	1			1
(g)		117430	117430	19.51	143070	4.18			3422570	0	0	0
(h)		1134500	1134500	13.12	240000	19.28			1245000	0	0	0
(i)		300000	300000	3.56	175000	50.72			345000	0	0	0
(1)		615000	615000	8.41	260000	28.52			911500	0	0	0
(m)		40000	40000	3.16	35000	6.56			533500	0	0	0
Sub-Total (B) (4)		2206930	2206930	47.76	853070	13.21			6457570	0	0	0

Total Public Shareholding (B)=(B) (1)+(B) (2)+(B) (3)+(B)(4)		2806930	2806930	52.13	1033070	15.53			6651070	0	0
С	Table IV - Sta	tement showin	g shareholding p	attern of the Non P	romoter- N	lon Publi	c shar	eholder			
Total (A+B+C2)		4610930	4610930	100	4189070	30.96			13532070		
Total (A+B+C)		4610930	4610930	100	4189070	30.96			13532070		

0	


		Individuals	/Hindu undivided Family		
Searial No.	1	2	3	4	
Name of the Shareholders (I)	RITESH VINAYBHAI PATEL	SAGAR SAMIR SHAH	SHWETA SAMIRBHAI SHAH	SAMIR ROHITBHAI SHAH	Click here back
PAN (II)	AMYPP8155F	CKLPS2759H	AQFPS5288K	AQCPS6044E	Total
No. of fully paid up equity shares held (IV)	3636000	0	1000	1000	3638000
No. Of Partly paid- up equity shares held (V)					
No. Of shares underlying Depository Receipts (VI)					
Total nos. shares held (VII) = (IV)+(V)+ (VI)	3636000	0	1000	1000	3638000
Shareholding as a % of total no. of shares (calculated as per SCRR, 1957) (VIII) As a % of (A+B+C2)	26.87	0	0.01	0.01	26.88
Number of Voting	Rights held in each class of sec	curities (IX)			
Class eg:X	3636000	0	1000	1000	3638000
Class eg:y					
Total	3636000	0	1000	1000	3638000
Total as a % of Total Voting rights	26.87	0	0.01	0.01	26.88
No. Of Shares Underlying Outstanding convertible securities (X)					
No. of Shares Underlying Outstanding Warrants (Xi)	0	0	0	0	0
No. Of Shares Underlying Outstanding convertible securities and No. Of Warrants (Xi) (a)	0	0	0	0	0




Shareholding , as a % assuming full conversion of convertible securities (as a percentage of diluted share capital) (XI)= (VII)+(Xi)(a) As a % of (A+B+C2)	20.04	0	0.01	0.01	20.05
Number of Locked	d in shares (XII)				
No. (a)	0	0	0	0	0
As a % of total Shares held (b)	0	0	0	0	0
Number of Shares	pledged or otherwise encumbere	d (XIII)			
No. (a)					
As a % of total Shares held (b)					
Number of equity shares held in dematerialized form (XIV)	3636000	0	1000	1000	3638000
Reason for not pro	oviding PAN				
Reason for not providing PAN					
Shareholder type	Promoter	Promoter	Promoter Group	Promoter Group	




			Any Other	(specify)			
Searial No.	1	2	3	4	5	6	7
Category	Director or Director's Relatives	Director or Director's Relatives	Bodies Corporate	Director or Director's Relatives	Bodies Corporate	Director or Director's Relatives	Direct Direct Relati
Name of the Shareholders (I)	VINAY RAJNIKANTBHAI PATEL	MAYURI VINAY PATEL	FELIX NANO SYNTHESIS PRIVATE LIMITED	CHARMI PRAFUL RAMANI	DSP TECHNICAL AND FINANCIAL SERVICES PRIVATE LIMITED	RISHITA NAITIK SHAH	NAIT SHAF
PAN (II)	ACKPP7907M	ADNPP5045L	AACCF2215P	AKFPR4909N	AAECD2740F	AKVPP3470C	BRSP
No. of the Shareholders (I)	1	1	1	1	1	1	1
No. of fully paid up equity shares held (IV)	1000	85000	3100000	1000	56000	0	0
No. Of Partly paid- up equity shares held (V)							
No. Of shares underlying Depository Receipts (VI)							
Total nos. shares held (VII) = (IV)+(V)+ (VI)	1000	85000 3100000 1000 56000		0	0		
Shareholding as a % of total no. of shares (calculated as per SCRR, 1957) (VIII) As a % of (A+B+C2)	0.01	0.63	22.91	0.01	0.41	0	0
Number of Voting	Rights held in each class	s of securities (IX)		·	·		<u>.</u>
Class eg: X	1000	85000	3100000	1000	56000	0	0
Class eg:y							
Total	1000	85000	3100000	1000	56000	0	0
Total as a % of Total Voting rights	0.01	0.63	22.91	0.01	0.41	0	0
No. Of Shares Underlying Outstanding convertible securities (X)							
No. of Shares Underlying Outstanding Warrants (Xi)	0	0	0	0	1654000	75000	75000




No. Of Shares Underlying Outstanding convertible securities and No. Of Warrants (Xi) (a)	0	0	0 0 1654000		1654000	75000	7500
Shareholding , as a % assuming full conversion of convertible securities (as a percentage of diluted share capital) (XI)= (VII)+(X) As a % of (A+B+C2)	0.01	0.47	17.09	0.01	9.43	0.41	0.41
Number of Locked	in shares (XII)						
No. (a)	0	0	3100000	0	56000	0	0
As a % of total Shares held (b)	0	0	100	0	100	0	0
Number of Shares	pledged or otherwise end	cumbered (XIII)					
No. (a)							
As a % of total Shares held (b)							
Number of equity shares held in dematerialized form (XIV)	1000	85000	3100000	1000	56000	0	0
Reason for not pro-	viding PAN						
Reason for not providing PAN							
Shareholder type	Promoter Group	Promoter Group	Promoter Group	Promoter Group	Promoter Group	Promoter Group	Pror




	Any Other (specify)
Searial No.	
Category	Click here to go back
Name of the Shareholders (I)	
PAN (II)	Total
No. of the Shareholders (I)	7
No. of fully paid up equity shares held (IV)	3243000
No. Of Partly paid- up equity shares held (V)	
No. Of shares underlying Depository Receipts (VI)	
Total nos. shares held (VII) = (IV)+(V)+ (VI)	3243000
Shareholding as a % of total no. of shares (calculated as per SCRR, 1957) (VIII) As a % of (A+B+C2)	23.97
Number of Voting	Rights held in each class of securities (IX)
Class eg: X	3243000
Class eg:y	
Total	3243000
Total as a % of Total Voting rights	23.97
No. Of Shares Underlying Outstanding convertible securities (X)	
No. of Shares Underlying Outstanding Warrants (Xi)	1804000
No. Of Shares Underlying Outstanding convertible	1804000



securities and No. Of Warrants (Xi) (a)	
Shareholding , as a % assuming full conversion of convertible securities (as a percentage of diluted share capital) (XI)= (VII)+(X) As a % of (A+B+C2)	27.82
Number of Locked	l in shares (XII)
No. (a)	3156000
As a % of total Shares held (b)	97.32
Number of Shares	pledged or otherwise encumbered (XIII)
No. (a)	
As a % of total Shares held (b)	
Number of equity shares held in dematerialized form (XIV)	3243000
Reason for not pro	viding PAN
Reason for not providing PAN	
Shareholder type	




Foreign Portfolio Investors Category I Searial No. 1				
Searial No.	1			
	NAV CAPITAL VCC - NAV CAPITAL EMERGING STAR FUND	Click here to go back		
PAN (II)	AAICN2612C	Total		
up equity shares	180000	180000		
up equity shares				
underlying Depository				
held (VII) =	180000	180000		
% of total no. of shares (calculated as per SCRR, 1957) (VIII) As a	1.33	1.33		
Number of Voting	Rights held in each class of securities (IX)			
Class eg: X	180000	180000		
Class eg:y				
Total	180000	180000		
	1.33	1.33		
Underlying Outstanding convertible				
Underlying	0	0		
No. Of Shares Underlying Outstanding convertible securities and No. Of Warrants (Xi) (a)	0	0		



Shareholding , as a % assuming full conversion of convertible securities (as a percentage of diluted share capital) (XI)= (VII)+(X) As a % of (A+B+C2)	0.99	0.99
Number of Locked	in shares (XII)	
No. (a)	180000	180000
As a % of total Shares held (b)	100	100
Number of equity shares held in dematerialized form (XIV)	180000	180000
Reason for not pro-	viding PAN	
Reason for not providing PAN		
Sub-categorization	of shares	
Shareholding (No.	of shares) under	
Sub-category (i)	0	0
Sub-category (ii)	0	0
Sub-category (iii)	0	0



		Bodies Corporate	
Searial No.	1	2	
Name of the Shareholders (I)	BASE ENGINEERING LLP	MORDE FOODS PRIVATE LIMITED	Click here to go back
PAN (II)	AAUFB7159H	AAECM5895L	Total
No. of fully paid up equity shares held (IV)	350000	150000	500000
No. Of Partly paid- up equity shares held (V)			
No. Of shares underlying Depository Receipts (VI)			
Total nos. shares held (VII) = (IV)+(V)+ (VI)	350000	150000	500000
Shareholding as a % of total no. of shares (calculated as per SCRR, 1957) (VIII) As a % of (A+B+C2)	2.59	1.11	3.69
Number of Voting	Rights held in each class of securities (I	X)	
Class eg: X	350000	150000	500000
Class eg:y			
Total	350000	150000	500000
Total as a % of Total Voting rights	2.59	1.11	3.69
No. Of Shares Underlying Outstanding convertible securities (X)			
No. of Shares Underlying Outstanding Warrants (Xi)	0	0	0
No. Of Shares Underlying Outstanding convertible securities and No. Of Warrants (Xi) (a)	0	0	0




Shareholding , as a % assuming full conversion of convertible securities (as a percentage of diluted share capital) (XI)= (VII)+(X) As a % of (A+B+C2)	1.93	0.83	2.76
Number of Locked	d in shares (XII)		
No. (a)	0	150000	150000
As a % of total Shares held (b)	0	100	30
Number of equity shares held in dematerialized form (XIV)	350000	150000	500000
Reason for not pro	oviding PAN		
Reason for not providing PAN			
Sub-categorization	n of shares		
Shareholding (No.	of shares) under		
Sub-category (i)	0	0	0
Sub-category (ii)	0	0	0
Sub-category (iii)	0	0	0



	Α	ny Other (specify)		
Searial No.	1	2	3	
Category	HUF	Clearing Members	HUF	
Category / More than 1 percentage	More than 1 percentage of shareholding	Category	Category	
Name of the Shareholders (I)	ALOK KUMAR HUF			Click here to go back
PAN (II)	AABHA2163F			Total
No. of the Shareholders (I)	1	6	111	117
No. of fully paid up equity shares held (IV)	340000	16500	517000	533500
No. Of Partly paid- up equity shares held (V)				
No. Of shares underlying Depository Receipts (VI)				
Total nos. shares held (VII) = (IV)+(V)+ (VI)	340000	16500	517000	533500
Shareholding as a % of total no. of shares (calculated as per SCRR, 1957) (VIII) As a % of (A+B+C2)	2.51	0.12	3.82	3.94
Number of Voting	Rights held in each class of securities (IX)	i	·	
Class eg: X	340000	16500	517000	533500
Class eg:y				
Total	340000	16500	517000	533500
Total as a % of Total Voting rights	2.51	0.12	3.82	3.94
No. Of Shares Underlying Outstanding convertible securities (X)				
No. of Shares Underlying Outstanding Warrants (Xi)	0	0	40000	40000

k	
	1
	1
	1

No. Of Shares Underlying Outstanding convertible securities and No. Of Warrants (Xi) (a)	0	0	40000	40000
Shareholding , as a % assuming full conversion of convertible securities (as a percentage of diluted share capital) (XI)= (VII)+(X) As a % of (A+B+C2)	1.87	0.09	3.07	3.16
Number of Locked	l in shares (XII)			
No. (a)	0	0	35000	35000
As a % of total Shares held (b)	0	0	6.77	6.56
Number of equity shares held in dematerialized form (XIV)	340000	16500	40000	56500
Reason for not pro	viding PAN			
Reason for not providing PAN				
Sub-categorization	n of shares			•
Shareholding (No.	of shares) under			
Sub-category (i)	0	0	0	0
Sub-category (ii)	0	0	0	0
Sub-category (iii)	0	0	0	0



					S	ignificant ben	eficial ov	vners							
	Details of the SBO Details of the registered owner									ng/ exercise of ompany, wheth			Date of		
			Passport	NT /* 1*/			Passport		NT / 1'/	Whethe	er by vir	tue of:			
Sr. No	Name	PAN	No. in case of a foreign national	Nationality (Applicable in case of Any other is selected)	Name	PAN	No. in case of a foreign national	Nationality	Nationality (Applicable in case of Any other is selected)	Shares	Voting rights	Rights on distributable dividend or any other distribution	of	Exercise of significant influence	
1	VINAY RAJNIKANT PATEL	ACKPP7907M	India		FELIX NANO SYNTHESIS PRIVATE LIMITED	AACCF2215P		India		23.54	2.54		Yes	Yes	30-10-2023
		I	· · · · · · · · · · · · · · · · · · ·	1	ı	1	ı	1	Total:	23.54	2.54	0		1	1

Firefox